

A Play Date for Huhu



by Samantha Montgomerie | illustrated by Giselle Clarkson

Whānau Notes

Your child can read the story to you.

Help them with any words they don't know.

After reading, talk about the story, characters, and pictures.

Published 2023 by the Ministry of Education, PO Box 1666, Wellington 6140, New Zealand. www.education.govt.nz

Text copyright © Crown 2023 Illustrations copyright © Crown 2023

All rights reserved.
Enquiries should be made to the publisher.

Development and publishing services: University of Canterbury, Smartwork Creative, Massey University, CORE Education | Tātai Aho Rau, and Lift Education E Tū.

ISBN 978 1 77690 194 4 (print) ISBN 978 1 77690 195 1 (online PDF)

Replacement copies may be ordered from Ministry of Education Customer Services, online at www.thechair.co.nz by email: orders@thechair.minedu.govt.nz or freephone 0800 660 662.


Please quote item number 90194.

A Play Date for Huhu



by Samantha Montgomerie illustrated by Giselle Clarkson

Ministry of Education



The sun sinks in the sky.

It is growing dark.

Huhu looks out from

under his log.

"Time to enjoy some flying," says Huhu.



Huhu jumps up on his log.

All around him,

the forest is still.

Huhu listens.

Whirr. Whirr.

"What is that sound?"


asks Huhu.



Whoosh!

Bugs burst out from the trees.

"Come and play," say the bugs, "if you can keep up!"
They whizz past Huhu
in a blur.



Huhu spreads his wings.

He floats behind

the bugs.

Whirr. Whirr.

Whoosh. Huhu darts off to the shed.



The bugs twirl and swirl.

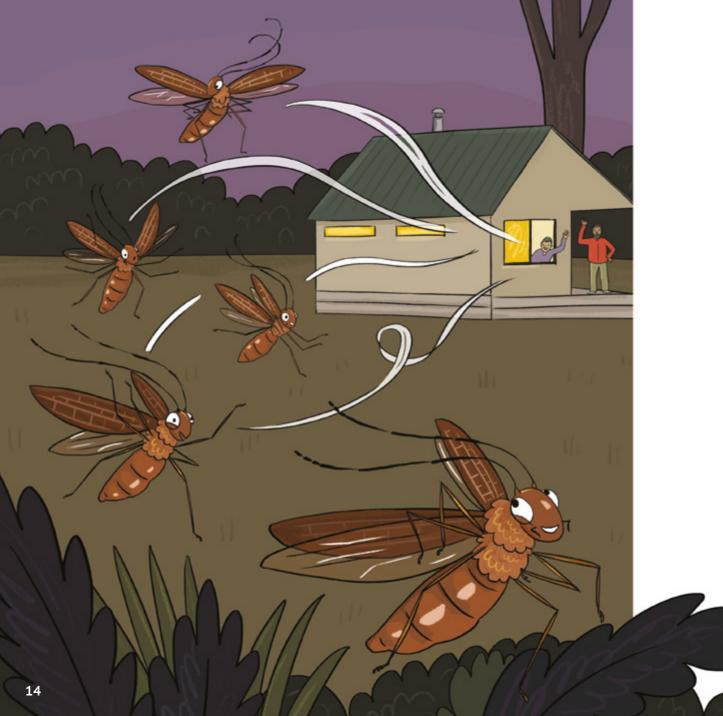
They zip and zoom.

They flutter in the glowing light.

"Wow! Look at the huhu bugs!" says the boy.



Whoosh! The bugs zip in.
They flutter all around.
"It is a huhu play date!"
says the boy.



Huhu zooms off.

"I am first!" boasts Huhu.

The bugs fly out behind him.

"Now, see if you can keep up with me!" smirks Huhu.

Teaching Notes

Focus points

- This book has two-syllable words ending in **er**. In these words, the **er** is an unstressed vowel sound (schwa) making the sound /**uh**/ (under, flutter). Explain to children that even though we hear an /**uh**/ sound, the ending is spelled **er**.
- Point out the word **listen** to children. The **en** sounds like **in** because it is an unstressed vowel sound (schwa).

Before reading

This book provides children with the opportunity to practise reading the letters and sounds they are learning in meaningful connected text.

Say each sound quickly



Blend the sounds together to read a word



High-frequency words



Spelling

Use previously learned letters and sounds to help children spell and read words. If this word spells **bloat**, can you spell **float**? Change **float** to **flight**.

• bloat \rightarrow float \rightarrow flight \rightarrow slight \rightarrow sight

• boy \rightarrow bow \rightarrow blow \rightarrow glow \rightarrow grow

Vocabulary

Tell the children the meaning of any new vocabulary:

• sinks: drops down, becomes submerged under water

• whirr: make a continuous, humming sound

• burst: move suddenly; break apart or open

• twirl: quickly spin around

• **swirl:** move in a twisting or spiralling shape

Morphology

Bring children's attention to the **-ing** morpheme that is used in the story (grow – growing). Create a list of verbs (doing words) together. Write the words in their base form and then with the **-ing** morpheme added (grow – growing; fly – flying; glow – glowing).

During reading

- Show the book to the children and read the title together. Make a connection between the title and the picture.
- Children read each page together using their decoding skills. Once the page is read, guide them to connect the meaning of the text with the illustration.
- If a child gets stuck while reading, help them blend the sounds together to read the word.

Words to tell

listens

Remind children to sound out the letters they already know.

After reading

Discussion questions

- Why did the bugs go to the hut?
- What was the whirring sound Huhu heard (on page 5)?
- How would you get the bugs out?

Story discussion

Talk about why the bugs were attracted to the hut (they like the light). Encourage children to talk about a time when bugs may have come into their house – maybe a buzzing fly or mosquito kept them awake at night.

Fluency and story retell

Reread the story to build accuracy and fluency; share the story with a buddy.





Māhuri Sapling Focus sounds

Revision



Tupu Seedling



Kākano Seed







Te Kāwanatanga o Aotearoa New Zealand Government

